

P: 1300 688 522 E: info@nutripath.com.au

Dr.SAMPLE REPORT TEST HEALTH CENTRE 123 TEST STREET BURWOOD VIC 3125

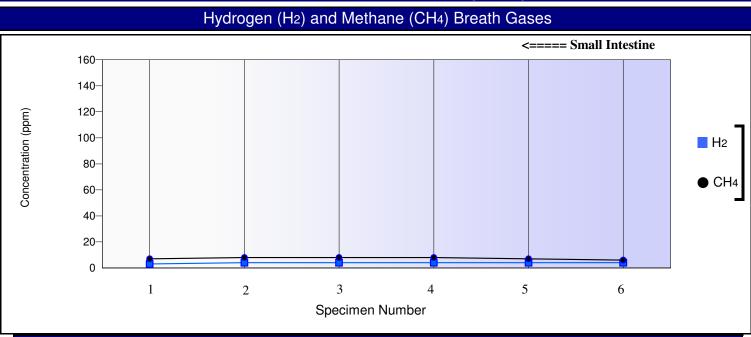
SAMPLE REPORT 09-May-1990 Female

16 HARKER STREET BURWOOD VIC 3125

LAB ID : 3814119 UR NO. : Collection Date : 09-May-2022 Received Date:09-May-2022

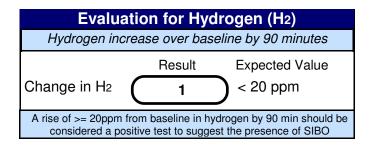


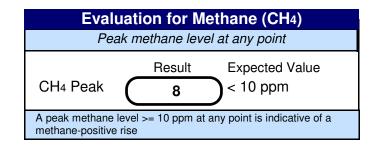
SMALL INTESTINAL BACTERIAL OVERGROWTH (SIBO) - 2 HOUR Breath Test



Hydrogen (H₂), Methane (CH₄) and Carbon Dioxide (CO₂) (ppm)

	S1 0 mins	S2 20 mins	S3 40 mins	S4 60 mins	S5 90 mins	S6 120 mins
H2	3	4	4	4	4	4
CH4	7	8	8	8	7	6
H2 + CH4	10	12	12	12	11	10
CO2 **	П	П	П	П	П	П
Actual Collection Times						
Actual Time	8:00	8:20	8:41	9:00	9:31	10:01
Actual Interval	0	20	41	60	91	121
** CO2 is measured for quality assurance: Π indicates the CO ₂ level is acceptable O indicates room air contamini						







P: 1300 688 522 E: info@nutripath.com.au

Dr.SAMPLE REPORT TEST HEALTH CENTRE 123 TEST STREET BURWOOD VIC 3125

SAMPLE REPORT 09-May-1990 Female

16 HARKER STREET BURWOOD VIC 3125

LAB ID : 3814119 UR NO. : Collection Date : 09-May-2022 Received Date:09-May-2022



Laboratory Comments

GENERAL CONSIDERATIONS FOR BREATH TESTING

Small Intestinal Bacterial Overgrowth (SIBO) is a heterogeneous syndrome characterised by an increase in the number and/or the presence of atypical microbiota in the small intestine. The SIBO breath test relies on measurement of gases (Hydrogen and Methane) produced by microbiota in the intestine following ingestion of lactulose in a fasting state.

The test also measures Carbon Dioxide as an indicator of correct collection procedure. Carbon Dioxide levels exceeding acceptable limits indicate room air contamination likely at the time of sample collection. The integrity of these samples is questionable and results are designated as " X " (NR-Non-Reportable).

The transit time of lactulose in healthy fasting patients is approximately 90 minutes, but is found to vary in other patients. As such, transit time should be taken into consideration when interpreting breath testing results.

REPORT INTERPRETATION:

SIBO Test results need to be viewed in terms of Hydrogen production, Methane production and Total Hydrogen and Methane production.

A rise in Hydrogen of >20 ppm over baseline in the first 90 minutes of testing, is considered SIBO-Positive.

A peak methane level >10 ppm at any point indicates a methane-positive result, and is considered SIBO-Positive.

A rise in the combined gases (Hydrogen and Methane) level over baseline of 12 - 32 ppm is indicative of a mild SIBO condition, whilst a level of 33 ppm or greater is indicative of a severe SIBO condition.

YOUR SUMMARY:

This report indicates normal Hydrogen and Methane levels which is interpreted as, NOT indicative of SIBO.

Intestinal disorders such as parasites, infections, food intolerances diminished enzyme and HCL production, dysbiosis and a lack of fibre can mimic SIBO-like symptoms.

Further testing may be considered such as: CDSA Level 1 Code 2003 IgG 96 Foods-General Code 3206